RWY SIAC TWIN TOWERS



Where History Meets Future

About JD Holding




JD Holding was recently established in partnership between Jebal Real Estate Development and Abu Dhabi National Investment Company to develop a number of real estate projects in several prime locations, specifically in the New Administrative Capital.

The company includes the expertise of Jabal Development Company, which has a great experience in the local market, especially the areas east of Cairo, and has grown a large number of projects, as well as Abu Dhabi Company, which has great experience in the development of distinctive real estate projects.

The local real estate market includes distinct investment opportunities based on real demand, due to the presence of a large population increase in need of various projects to serve between residential, commercial and administrative, and the orientation of the whole world to launch smart cities as well as Egypt in the launch of 4G cities makes it attractive for all citizens and the business community to be present in these new cities.

The company's plan includes the development of many projects in the coming period, plans to develop in the New Administrative Capital and several offers and is currently differentiating between them to choose what suits its plans. The company will mainly rely on self-financing in the implementation its of its capital and shareholder projects and has a financial suitability to ensure the development of its projects on time.

The Company is set to develop a number of projects of such character in the New Administrative Capital during the coming period.



DR/Ahmed Attia AletrCEO

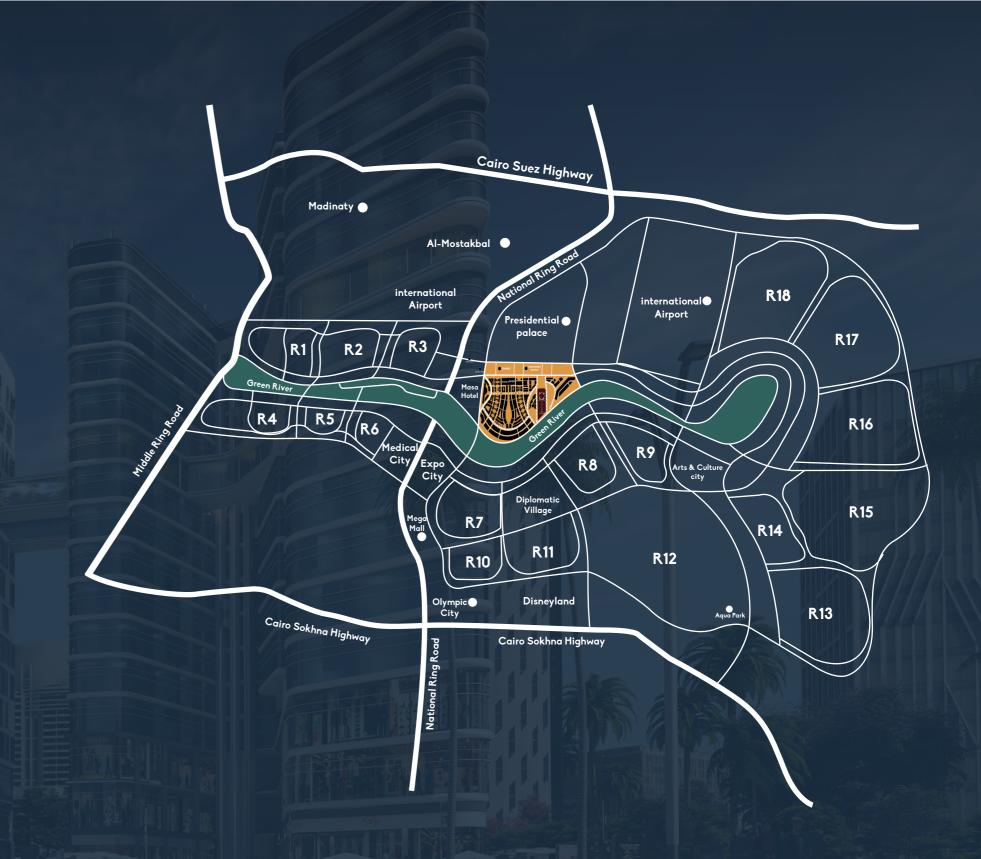


Eng/Abdallah Gabr CEO Associate



ABOUT THE DOWN TOWN

The Downtown area is the heart of the new Administrative Capital and various businesses. The neighborhood is designed in a unique and smart style that combines all commercial, administrative, medical and market activities in the new Administrative Capital. It is located in the heart of the capital at MU|Q, the government district north, the new Al Masa Hotel west, As for the east, the second phase of the new administrative capital, and to the south, the axis of Mohammed bin Zayed and the Green River.



ABOUT PROJECT

The New Administrative Capital represents an architectural icon with multiple characteristics and uses. Here, the JD Towers with an Emirate Egyptian integrated intelligence constructing a mixed used building to provide ingenious and smart solutions for owners of commercial, administrative and medical activities.

JD Twin Towers are being constructed on 7,400 square meters where the built-up area represents only 30% of the total area which is 26354 square meters.

JD twin towers consist of seventeen floors, starting with two underground floors, towers' garages and a ground floor, in addition to fourteen floors. In the following order:

- The ground floor is the commercial sector.
- From the second floor to the fourteenth is the sector for medical, administrative units, and food-court.

JD twin towers are also equipped with drive_thru stores and kiosks on the commercial ground floor.



OUR STRATEGIC LOCATION

Perhaps the most remarkable thing to talk about when mentioning the project location is that it is in the new administrative capital downtown area, which represents a gigantic national project, the state itself is serving it and monitoring construction rates in, so that the administrative capital rises sooner. The project is located on the main road, the Green River and near Bin Zayed axis, one of the strategic goals of JD Holding were to start its first project after the partnership with a huge project that serves the national economy.

The New Administrative Capital has many promising investment opportunities attracting all local and foreign investors, and the start of government's relocation during the first half of 2021 will contribute to increase the attractiveness of the city, in addition to the projects surrounding the government district.

JD Twin Towers is suited in the prime location within the New Administrative Capital Downtown (MU22 5 + MU23 5) by which it is overlooking the Green River, two green areas with 40 meter-width, and the largest tourist walkway in Downtown.



MULTI-STOREY BUILDING DETAILS AND SERVICES

The latest international designs have been adopted for the JD Twin Towers, as the building has a luxurious iconic design that extends over an area of 7,400 square meters.

The JD Twin Towers consist of:

Two basement floors, which are garage & commercial ground floor, 14 upper floors that include commercial, administrative and medical sections.

The basement (two floors): a garage for the towers to serve customers as it stretches for entire area of the building with electronic gates and surveillance cameras.

Ground floor: It is reserved for commercial activities, kiosks, and drive_thru kiosks
The first and second floors: They are designated for entertainment activities and public
services, as they have a restaurant_area and dinning_balcony lounge with a wonderful
view of AlMasa Hotel and the green area.

Floor 3, 7, 5 11: It is dedicated to medical services and medical clinics with the highest equipment and spaces that suit all types of clinics and medical specialties.

Floors 4:6, 8:10 and 12:14: They are dedicated to administrative activities and luxurious offices with spaces and designs that suit all administrative activities with a panoramic view of the Al Masa Hotel and the green areas.

The JD Twin Towers were interiorly designed in a genius way that takes into account the spaces to suit the different needs and requirements of commercial, administrative and medical activities.

The spaces range from:

Ground floor: 26m to 65m

Upper floors: 40m to 165m

Drive Thru: 26m to 60m

Kiosk: 10m to 45m
Offices: 30m to 102m


Clinics: 80m





TWIN TOWERS

The commercial units in the JD Twin Towers are one of the most profitable projects for customers due to the distinctive location of the project and the unique design, where the spaces of the commercial units, which are between 40m to 165m in frequent floors and between 26m to 65m on the ground floor, suit all needs, as well as it provides all services for various commercial activities.



GROUND FLOOR

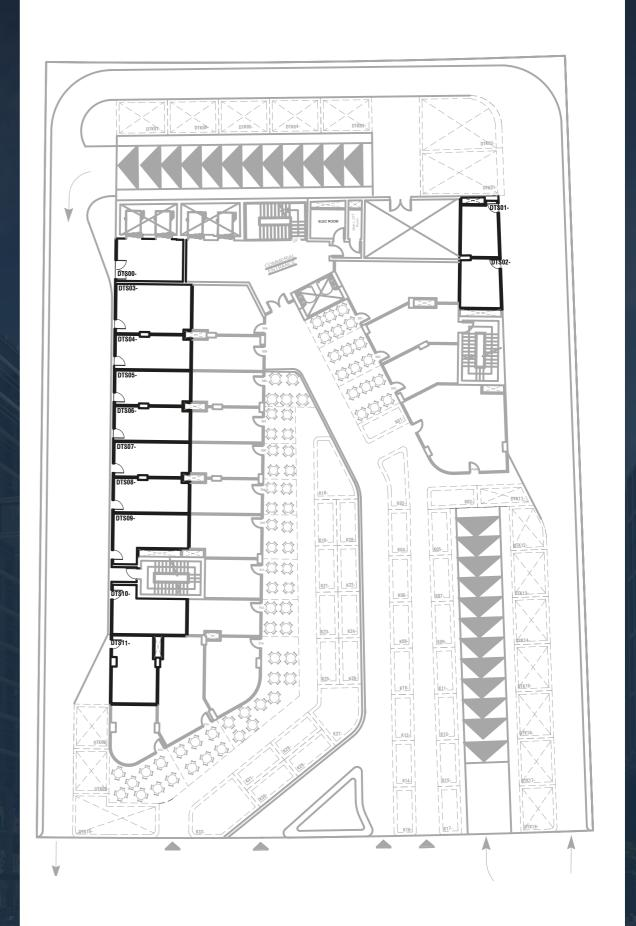
Drive Thru

TABLE AREA

CODE DTS-00 DTS-01 DTS-02 DTS-03 DTS-04 DTS-05 DTS-06 DTS-07 DTS-08 DTS-09 DTS-10 DTS-11

 n^2 60 26 28 60 46 32 32 32 32 40 38 38





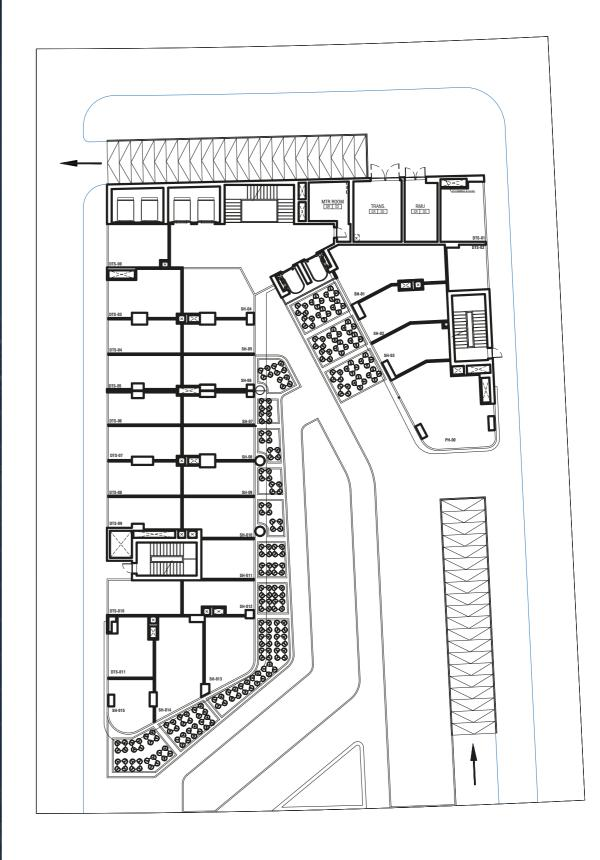
GROUND FLOOR

Shops

TABLE AREA	TA	BL	E^{A}	١R	EA
------------	----	----	---------	----	----

CODE	PH-00	Sh-01	Sh-02	Sh-03	Sh-04	Sh-05	Sh-06	Sh-07	Sh-08	Sh-09	Sh-10	Sh-11	Sh-12	Sh-13	Sh-14	Sh-15	
M²	80	65	42	32	40	30	30	30	30	30	35	26	38	55	55	30	
OUT [DOOR	15	20	20	_		18	12	12	12	15	15	15	45	24	30	

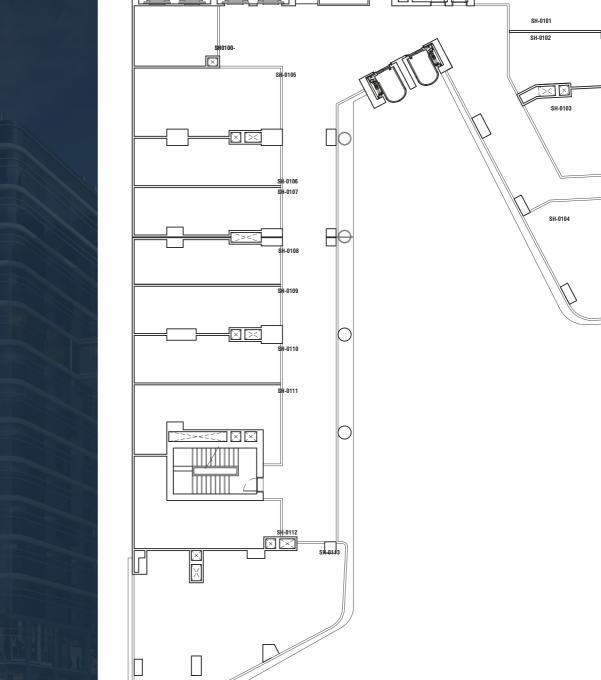




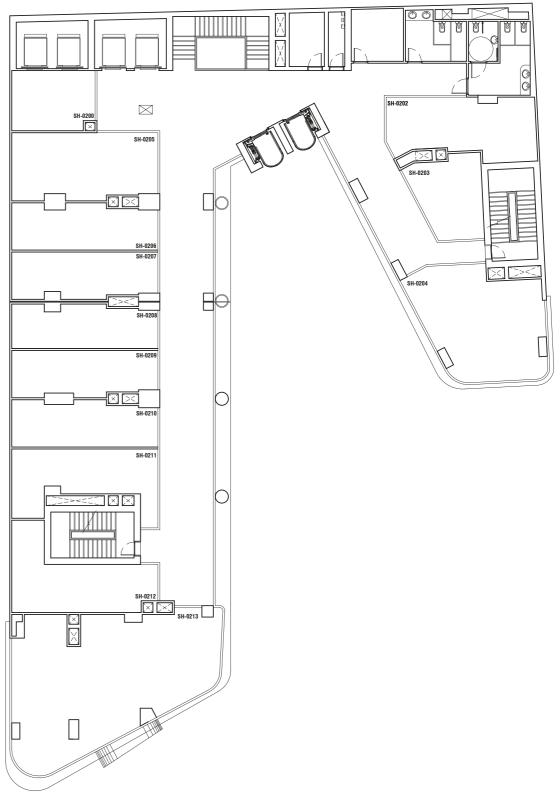
TYPICAL FLOOR FIRST FLOOR PLAN Shops TABLE AREA CODE SH-0100 SH-0101 SH-0102 SH-0103 SH-0104 SH-0105 SH-0106 SH-0107 SH-0108 SH-0109 SH-0110 SH-0111 SH-0112

CODE SH-0113

165




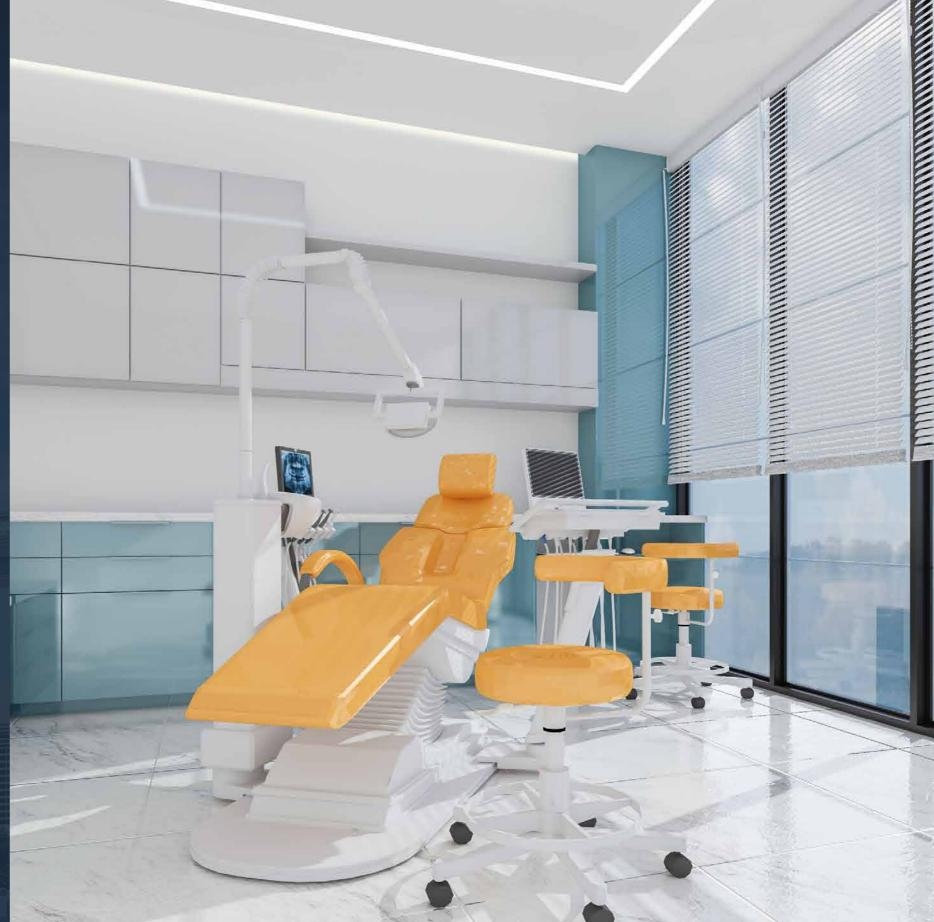




MEDICAL UNITS

Sophistication, luxury, and appropriate spaces are elements that meet in the JD Twin Towers' clinics and pharmacies, where the towers' medical units enjoy distinctive floors and a luxurious facade overlooking the green spaces directly. The spaces range is 80 meters.





(3rd - 5th) FLOOR PLAN MEDICAL UNITS

3rd FLOOR

TABLE AREA

CODE	M-0300	M-0301	M-0302	M-0303	M-0304	M-0305	M-0306	M-0307	M-0308	M-0309	M-0310	M-0311	M-0312
M ²	47	42	65	90	65	50	62	50	50	50	50	50	50
CODE	M-0313	M-0314	M-0315	M-0316									
2			100										

5TH FLOOR

TABLE AREA

CODE	M-0500	M-0501	M-0502	M-0503	M-0504	M-0505	M-0506	M-0507	M-0508	M-0509	M-0510	M-0511	M-0512
M ²	47	42	65	90	65	50	62	50	50	50	50	50	50
CODE	M-0513	M-0514	M-0515	M-0516									
M ²	62	56	102	75									



(4rd - 6th) FLOOR PLAN MEDICAL UNITS

4rd FLOOR

TABLE AREA

CODE M-0400 M-0401	M-0402	M-0403	M-0404	M-0405	M-0406	M-0407	M-0408	M-0409	M-0410	M-0411	M-0412
M ² 67 42	30	90	65	50	62	50	50	50	50	50	50

CODE M-0413 M-0414 M-0415 M-0416

M² 62 56 102 75

6rd FLOOR

TABLE AREA

CODE	M-0600	M-0601	M-0602	M-0603	M-0604	M-0605	M-0606	M-0607	M-0608	M-0609	M-0610	M-0611	M-0612
M ²	67	42	30	90	65	50	62	50	50	50	50	50	50


CODE M-0613 M-0614 M-0615 M-0616

M² 62 56 102



ADMINISTRATIVE

As for the administrative units in the JD Twin Towers, it means luxury and distinctive interface for all clients. The administrative units will be distinguished by their distinctive location, luxurious facade, and the capabilities through which they can perform their task with ease. The areas of the units range from 30m to 102m.





7th-13th-14th FLOOR PLAN ADMINISTRATIVE

7th FLOOR

TABLE AREA

CODE A-0700 A-0701 A-0702 A-0703 A-0704 A-0705 A-0706 A-0707 A-0708 A-0709 A-0710 A-0711 A-0712

M² 67 42 65 90 65 50 62 50 50 50 55 5

CODE A-0713 A-0714 A-0715 A-0716

 M^2 62 56 102 7

13th FLOOR

TABLE AREA

CODE A-1300 A-1301 A-1302 A-1303 A-1304 A-1305 A-1306 A-1307 A-1308 A-1309 A-1310 A-1311 A-1312

M² 67 42 65 90 65 50 62 50 50 50 55

CODE A-1313 A-1314 A-1315 A-1316

M² 62 56 102 7

14th FLOOR

TABLE AREA

CODE A-1400 A-1401 A-1402 A-1403 A-1404 A-1405 A-1406 A-1407 A-1408 A-1409 A-1410 A-1411 A-1412

M² 67 42 65 90 65 50 62 50 50 50 55 55

CODE A-1413 A-1414 A-1415 A-1416

M² 62 56 102 7



8th-10th-12th FLOOR PLAN ADMINISTRATIVE

8th FLOOR

TABLE AREA

CODE A-0800 A-0801 A-0802 A-0803 A-0804 A-0805 A-0806 A-0807 A-0808 A-0809 A-0810 A-0811 A-0812

M² 67 42 30 90 65 50 62 50 50 50 50 55

CODE A-0813 A-0814 A-0815 A-0816

M² 62 56 102 75

10th FLOOR

TABLE AREA

CODE A-1000 A-1001 A-1002 A-1003 A-1004 A-1005 A-1006 A-1007 A-1008 A-1009 A-1010 A-1011 A-1012

M² 67 42 30 90 65 50 62 50 50 50 50 55

CODE A-1013 A-1014 A-1015 A-1016

M² 62 56 102 75

12th FLOOR

TABLE AREA

CODE A-1200 A-1201 A-1202 A-1203 A-1204 A-1205 A-1206 A-1207 A-1208 A-1209 A-1210 A-1211 A-1212 M² 67 42 30 90 65 50 62 50 50 50 50 55 55 CODE A-1213 A-1214 A-1215 A-1216



9th-1]th FLOOR PLAN ADMINISTRATIVE

9th FLOOR

TABLE AREA

CODE A-0900 A-0901 A-0902 A-0903 A-0904 A-0905 A-0906 A-0907 A-0908 A-0909 A-0910 A-0911 A-0912

M² 67 42 65 90 65 50 62 50 50 50 50 50

CODE A-0913 A-0914 A-0915 A-0916

 M^2 62 56 102 75

]]th FLOOR

TABLE AREA

CODE A-1100 A-1101 A-1102 A-1103 A-0114 A-105 A-106 A-1107 A-1108 A-1109 A-1110 A-1111 A-1112

M² 67 42 65 90 65 50 62 50 50 50 50 50

CODE A-1113 A-1114 A-1115 A-1116

M² 62 56 102 7




FACILITIES AND FEATURES

The availability of services is not the standard in JD Twin Towers, but rather the quality and sustainability, as the JD Twin Towers' management works to provide the highest rates of service and features to customers, maintain their quality and continue to do so, our staff work 24 hours with their utmost effort to make your stay perfect in JD Twin Towers.

FACILITIES AND AMENITIES THAT YOU CAN ENJOY

■ DRIVE-THROUGH



■ KIOSKS AND COMMERCIAL FLOORS.

■ SECURITY & CAMERA SURVEILLANCE.





■ CLEANING SERVICES.

■ GARAGE DROP OFF AND PICK AREAS.



■ GARAGE ACCESS CONTROL.

■ THE PROJECT OVERLOOKING ON GREEN RIVER.





■ BALCONY LOUNGE.

■ SAFETY AND FIREFIGHTING SERVICES.



■ INTERNET.